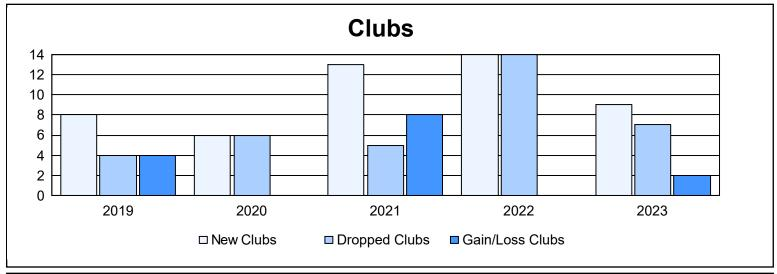
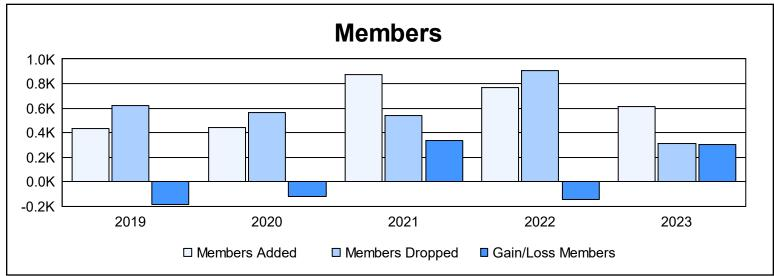
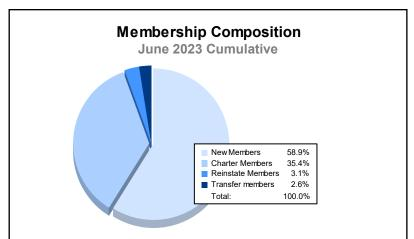
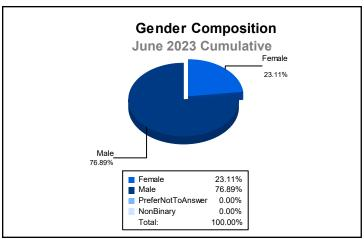
District 320 F As of June 2023 Cumulative

Year	New Clubs	Dropped Clubs	Gain/ Loss Clubs	New Members	Charter Members	Reinstate Members	Transfer Members	Total Member Added	Total Members Dropped	Gain/ Loss Members
2018-2019	8	4	4	212	190	27	2	431	619	-188
2019-2020	6	6	0	153	188	33	70	444	562	-118
2020-2021	13	5	8	466	374	15	16	871	536	335
2021-2022	14	14	0	324	413	20	8	765	909	-144
2022-2023	9	7	2	363	218	19	16	616	314	302
Average	10	7	3	304	277	23	22	625	588	37









MBR0065 Page 2 of 2 9/8/2023 4:14:08PM